Scientific paper

Bioacid Hydroconversion over Co, Ni, Cu Mono- and Indium-doped Bimetallic Catalysts

György Onyestyák,* Szabolcs Harnos and Dénes Kalló

Institute of Materials and Environmental Chemistry, Research Centre for Natural Sciences, Hungarian Academy of Sciences, Magyar tudósok körútja 2, Budapest, Hungary, H-1117

> * Corresponding author: E-mail: onyestyak.gyorgy@ttk.mta.hu tel.: +36-1-382-6861

> > Received: 16-10-2014

Abstract

Caprylic acid (CA) as model reactant was selectively reduced in a flow-through reactor in hydrogen stream at 21 bar total pressure and 240–360 °C over alumina loaded with the adjacent Co, Ni, Cu host and In guest metals. The main target of this research is the recognition of efficient cobalt catalysts for carboxylic group hydroconversion compared to more familiar nickel and copper composites. The catalysts were activated in H₂ flow at 21 bar and 450 °C. By variation of main metal or modification with indium, mono- or bimetallic catalysts can be obtained with low hydrodecarbonylation activity and high alcohol selectivity. These composites have higher hydrodeoxygenation (HDO) activity and alcohol selectivity than the conventional commercial catalysts applied for fatty alcohol production. Great variety of catalytic behavior indicates complexity of the surface reactions determined by several interacting factors.

Keywords: Carboxylic acids; hydroconversion; alcohols; indium doping

1. Introduction

The necessity for the use of renewable carbon sources has become more evident. Degradation of biomass results in various primary platform molecules of high oxygen content. Upgrading these compounds to valuable products seems to be a challenge, where bi- or trimetallic catalysts can also play important role.¹ Abundant platform intermediates are compounds containing carboxylic groups including aliphatic mono and dicarboxylic acids or various oxo or oxy derivatives.² These molecules have to be processed for producing more valuable chemicals or fuel. Heterogeneous catalysts consisting of complex metallic phases seem to gain more and more significance in biomass upgrading technologies.¹⁻³ Full or partial catalytic hydrodeoxygenation (HDO) is an obvious solution for upgrading oxygen-rich platform materials. The value of the HDO product strongly depends on the catalytic selectivity. For instance, HDO of carboxylic acids can give either hydrocarbons or alcohols, where the latter are of much higher value either as chemicals or even as fuel component.

Development of alternative catalysts is sorely needed instead of conventional catalysts (e.g. Adkins-type copper chromite, Raney nickel, etc.).⁴ The literature describes catalysts comprising of one or more noble metals of Group VIII dispersed on Group III or IV metal oxides. Appearance of bimetallic catalysts seems to be advantageous (e.g. PtSn/SiO₂ for selective reduction af acetic acid and RuSn/Al₂O₃ for dicarboxylic acids).^{5,6} The unexpected properties of bimetallic catalysts inspired extensive investigations. The effect of Sn addition on the catalytic properties of Pt/Al₂O₃ in numerous important reaction systems has been widely investigated. The promoting effect of the neighbouring indium received much less attention.^{7,8} Recent studies concern the HDO of carboxylic acids over alumina supported Ni or Cu catalysts and Inmodified forms.^{9,10} Indium with Ni main metal was found to suppress the total hydrogenation and hydrodecarbonylation, both resulting in hydrocarbons and to promote alcohol formation.⁹

The properties of hydrotreating catalysts are determined by the type and the state of active metal particles and the supports. Among cheaper, non-precious metal hydrogenating agents (Cu and Ni studied recently profoundly) cobalt is also highly efficient in some important H_2 activating processes. Cressely et al. studied acetic acid hydrogenation at atmospheric pressure over Fe, Co or Cu dispersed on an inert silica support, and Co loaded on various supports or using bimetallic combinations of the mentioned metals.^{11,12} Their results showed that Cu/SiO₂ was active and quite selective for the production of ethanol, acetaldehyde and ethyl-acetate through consecutive reduction of acetic acid, whereas Fe/SiO₂ resulted in the production of acetone and CO₂ following the ketonization reaction route. However over Co/SiO2, dominantly decomposition products (CH_4 and CO_2) were obtained. The high selectivity of Cu/SiO₂ for ethanol, acetaldehyde and ethyl-acetate production was confirmed one and half decade latter and in our recent studies.^{13,14} A contemporary patent claims that under super-atmospheric pressure over cobalt-containing catalysts high ethanol production is dominant.¹⁵ The aim of present work is to clarify product selectivity discrepancies found in the literature as for the behavior of cobalt in carboxylic acid hydroconversion using caprylic acid (CA) as model reactant and for comparing with Cu and Ni supported on a conventional γ -alumina. Furthermore, applying the solid state indium doping method, using oxide-precursors, six different catalysts can be obtained, which can provide wide facilities in carboxylic acid reduction.

2. Experimental

2. 1. Catalyst Preparation

Activated γ -Al₂O₃ (Ketjen CK 300, Akzo-Chemie, Specific Surface Area (SSA) = $199 \text{ m}^2/\text{g}$) was impregnated with Co(NO₃)₂ (Reanal, Hungary) solution, or NH₄OH solution (Reanal, Hungary) of Ni(Ac)₂ (Aldrich) or Cu(Ac)₂ (Aldrich), dried at 120 °C, and calcined at 400 °C in air stream obtaining metal-oxide containing catalyst precursors. The sample designation, e.g., 9Co/Al₂O₃ formula represents a catalyst sample containing 9 wt.% Co on alumina. Bimetallic catalysts were prepared by adding 10 wt.% indium(III)oxide (Aldrich) to the samples in amounts to attain Me₂In stoichiometric composition of metallic phase (which is typical in the intermetallic compounds: Ni₂In or Cu₂In) and the mixture was grinded in an agate mortar. After in situ reduction in hydrogen flow in the catalytic reactor monometallic catalysts contain 9 wt. % host metal and the quantum of bimetallic forms were enlarged to 108.3 wt. % with 8.3 wt. % guest metal indium. So, catalyst beds contain equal amount of main metal comparing mono- or bimetallic catalysts.

For comparison an industrial Adkins catalyst (72 wt.% $CuCr_2O_4$ and 28 wt.% CuO) was also used under the same activation and reaction conditions as for catalysts of the this study.

2.2. Characterization

Nitrogen adsorption isotherms were measured at -196 °C using Quantochrome Autosorb 1C instrument. Before measurements, the samples were outgassed under vacuum at 350 °C for 24 h. Specific surface area was determined by the BET method. Pore size distribution of alumina support was calculated from desorption branch of the isotherm using the BJH method.

The XRD patterns of the catalysts were recorded by Philips PW 1810 diffractometer applying monochromatized Cu_á radiation (40 kV, 35 mA) at elevated temperatures in hydrogen flow using a high temperature XRD cell (HT-XRD). Crystallite size was determined by the Scherrer equation. Crystalline phases were identified using the JSPDS ICDD database. The corresponding ICDD card numbers were: Co₃O₄: 43–1003, γ -Al₂O₃: 10–425, In₂O₃: 06–0416, Co⁰: 5–0806, In⁰: 01–1042.

Catalytic hydrogenation of caprylic acid (Aldrich, CA) was carried out in a high-pressure fixed bed flowthrough reactor at 21 bar total pressure in the temperature and space time ranges of 240-360 °C and 0.3-2 h, respectively. Each catalyst precursor was reduced in pure hydrogen flow at 21 bar in situ in the reactor at 450 °C for 1 h in order to generate active supported metal prior to the catalytic test. The reactor effluent was cooled to room temperature, liquid and gas phase products were separated. The liquid was analyzed using a gas chromatograph (GC, Shimadzu 2010) equipped with flame ionization detector and a CP-FFAP CB capillary column. The gas was analyzed using an on-line GC (HP 5890) equipped with thermal conductivity detector and Carboxen 1006 PLOT capillary column. The activity and the selectivity of the catalysts were characterized by product distributions represented as stacked area graphs. In this representation, the distance between two neighboring curves gives the yield of the specified product in weight percent.

3. Results and Discussion

The applied conventional parent alumina support is mesoporous material as reflected by the nitrogen ad- and desorption isotherms and the pore size distribution (not show). It has a not too wide pore size distribution around 8 nm. The isotherms of all derivatives (mono- or bimetal loaded forms) are practically overlapping corresponding to nearly equal specific surface areas around 200 m²/g which means that the presence of the mono- or bimetallic particles does not influence the porosity due to the threedimensional, quite wide pore structure excluding pore blocking.

The HT-XRD patterns (Fig. 1) show the reduction of first added (cobalt) and thereafter admixed second metal (indium) oxides similarly as for nickel in ref. 9 (Fig. 6) and copper in ref. 10 (Figs. 2–3). The reductive treatment of the $9Co/Al_2O_3$ catalyst precursor generates small Co metal particles (Fig. 1a,b,c). The average size of Co or Ni particles is smaller (7 and 12 nm) while in $9Cu/Al_2O_3$ catalyst Cu is completely reduced already at lower tempera-

ture and after heating to the routine pretreatment temperature much larger aggregates (20 nm) are formed. Co_3O_4 diffraction lines completely disappear heating in H₂ above 350 °C, whereas the intensity of Co line still started to increase at 450 °C. For this temperature gap the limited sensitivity of XRD technique is responsible. Particles above a minimum crystallite size (~5 nm) can be only detected. Some increase of Co diffraction line can be still observed above 450 °C however most of the cobalt atoms are already in fully reduced state at the routine pretreatment process in contrast with nickel supported on alumina.⁹ Concluding from the HT-XRD results the reduction temperature of the host metal oxides seems to increase in the order Cu < Co < Ni as reflected in Table 1. Nickel strongly interacts with alumina forming nickel aluminate-like spinel species which is the reason of its strikingly difficult reduction.

Whole amount of admixed In_2O_3 can be converted to In^0 up to 450 °C in hydrogen flow indicated by disappearance of its diffraction lines (Fig. 1A,B,C) and for Ni and Cu containing samples simultaneously new Ni₂In or Cu₂In bimetallic phases appear (shown in refs. 9 (Fig. 6)

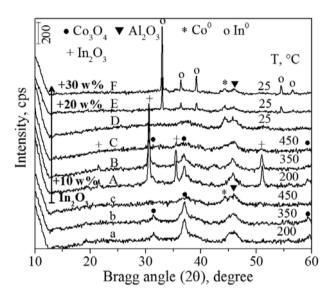


Fig. 1. HT-XRD patterns of the indium free 9Co/Al₂O₃ catalysts (a, b, c) and 9Co/Al₂O₃/10% (A, B, C, D), /20% (E) and /30% (F) In₂O₃ mixtures, treated in H₂ flow for 30 min at various reducing temperatures. D, E and F curves were recorded at room temperature following the reduction treatment up to 450 °C and cooling down in H₂ flow.

and 10 (Figs. 2–3), while for Co similar bimetallic phase does not appear. The intensity of the Ni₂In diffraction lines increases with the degree of nickel reduction that is higher after higher temperature H₂ treatment.⁹ Studies of the selective catalytic hydroconversion of carboxylic acids to alcohols suggest that the Ni₂In phase is responsible for the favorable catalytic effects.⁹ Formation temperature of these compounds is determined by the reduction temperature of less reducible metal in these pairs (Ni or In, as shown in Table 1). In the case of Cu or Ni host metals formation of Cu₂In and Ni₂In phases were unequivocally detected in numerous studies, while intermetallic compound of cobalt with this stoichiometry does not exist. Possible substances should be CoIn₂ or CoIn₃ none of them could be detected by HT-XRD (Fig. 1 C,D,E,F), however, their formation as a skin in the external layer of the cobalt particles can not be excluded. After 10 wt.% In₂O₂ admission resulting in usual Co/In=2 atomic ratio, pure Co phase cannot be detected (Fig. 1 C), and metallic indium cannot be detected either after cooling to room temperature (Fig. 1 D), i.e., below its melting point (156.4 °C). This observation means that indium may alloy the main metal, cobalt. At Co/In = 1 atomic ratio, when more indium is present, metallic indium phase can be detected after cooling to room temperature (Fig. 1 E) and cobalt phase is essentially less, as well, (probably mass transport limitation plays a significant role hindering further penetration of indium atoms resulting in superficial alloy formation). At Co/In = 2/3 indium diffraction lines are more intense after cooling to R.T. and remaining cobalt phase is nevertheless observable (Fig. 1 F) reflecting a barrier of full alloying of Co particles.

Changes of product distribution at approx. equal conversion are plotted as function of time-on-stream over the monometallic catalysts in Fig. 2. Because of different activities of the samples measurements were carried out at different temperatures to ensure similar level of the hydro-conversion under otherwise identical experimental conditions. The order of the increasing activity can be expressed with the decreasing reaction temperature needed to attain similar conversions: 9Cu/Al₂O₃ (330 °C) < 9Ni/Al₂O₃ (300 °C) < 9Co/Al₂O₃ (270 °C). Selectivities are strikingly different. The dominant reaction route is the reduction of CA to octanol over 9Cu/Al₂O₃ and 9Co/Al₂O₃ catalysts however, the reaction temperature is essentially higher for the less active Cu-form where octanal as intermediate product is detectable. The bimolecular dehydra-

Table 1. Formation of active metal components in H2 flow reflected by HT-XRD patterns

	In ³⁺ /In	Co ²⁺ /Co	Ni ²⁺ /Ni	Cu ²⁺ /Cu
Standard reduction potential, E°(V)	-0.34	-0.28	-0.23	+0.34
Reduction temperature, (°C) /XRD/	350-450	350-450	450-650	150-250
Average particle size (nm) /XRD/	liquid	8	12	20
Alloy formation temperature, (°C)		n.d.	450-650	350-450

Onyestyák et al.: Bioacid Hydroconversion over Co, Ni, Cu Mono- ...

tion of main product alcohol, forming dioctyl-ether in higher extent, and octenes and some octane as products of monomolecular dehydration (see in Fig. 3C) proceeding at high temperature can be attributed to alumina support. Formation of octanol is negligible on Ni/Al₂O₃ where hydrogenolysis of C-C bonds is preferred resulting in hydrodecarbonylation as main reaction route and thus shortening the chain of the reactant molecules. The main product is heptane (see in Fig. 2B). Nickel is a so strong hydrogenating catalyst that CO as primary product cannot

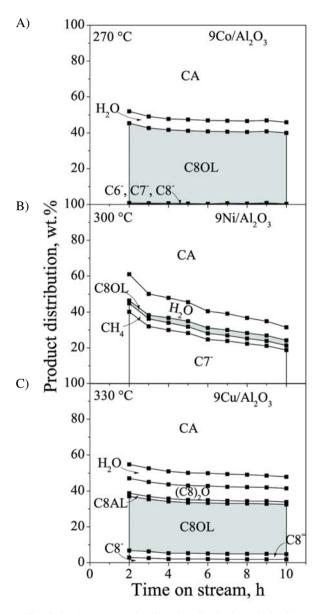


Fig. 2. Stacked area graphs of product distributions obtained from the hydroconversion of CA over catalysts (A) 9Co/Al₂O₃ at 270 °C, (B) 9Ni/Al₂O₃ at 300 °C [9], and (C) 9Cu/Al₂O₃ at 330 °C as a function of time on stream. The total pressure was 21 bar and the WHSV of CA was 2 h⁻¹. (*symbols*: CA: caprylic acid; C80L: capryl alcohol; C8AL: capryl aldehyde; (C8)₂O: dioctyl ether; C6⁻: hexane; C7⁻: heptane; C8⁻: octane; C8⁼: octene; H₂O: water; CH₄: methane).

be detected at all because of efficient methane formation being also a secondary product. $9Ni/Al_2O_3$ shows significant activity decay with time-on-stream contrary to the other two catalysts.

The catalytic behavior of 9Ni/Al₂O₂ can be changed drastically by indium admission forming a highly stable and active, selectively alcohol producing catalyst (conversion curve is inserted into Fig. 3A, B, D with dashed lines).⁹ 9Co/Al₂O₃ catalyst showing the highest activity at moderate reaction conditions among monometallic forms (and same activity as indium doped 9Ni/Al₂O₂) can produce octanol with perfect selectivity below 280° (see in Fig. 2A). On increasing the reaction temperature over 9Co/Al₂O₃ catalyst the dominant reaction paths change. At higher temperatures octanol can be dehydrated presumably on alumina support to octenes which are fast hydrogenated to octane and following hydrogenolysis results in formation of heptane and hexane. However this side reaction route can be successfully blocked by indium doping similarly to nickel (Fig. 3B).

Figs. 3C and D show that indium admission to copper results in more active catalyst of higher selectivity to alcohol formation.¹⁰ In the contrary indium doping essentially decreases the activity of cobalt (compare Fig. 3A and B). One of the possible explanations (simple geometric effect) is that cobalt atoms are much more diluted with indium on the surface because cobalt is not able to form Co₂In phase, only such intermetallic compounds are existing where the indium content is four or six times higher than in Cu or Ni composites. Although such a high amount of indium is not added, however on the catalytically active surface, in the upper layers of metal particles CoIn₂ or CoIn₃ compositions may exist. This supposal is confirmed by admixing only 2 wt % In₂O₃ to 9Co/Al₂O₃ catalyst (1/5 of the 10 wt.% routine amount) and the same, practically totally overlapping conversion curves (not shown) are obtained. The approx. same 50 °C difference in reaction temperature to attain full hydroconversion over mono- (Co) and bimetallic (CoIn) alumina supported catalysts can be also observed with acetic acid, a much shorter carboxylic acid reactant /not shown/. This observation reflects that only the direct interaction of the carboxylic group and metallic surface is decisive.

To Fig. 3A, B and D the conversion curve obtained over the most efficient $Ni_2In/alumina$ catalyst is displayed as dashed line for comparison. It is clearly demonstrated that the simple monometallic 9Co/Al₂O₃ catalyst can be equally efficient under limited conditions (below 280 °C) as the more complicated bimetallic composite. Comperable product distribution at approx. equal conversion are summarized as function of reaction temperature over the all investigated catalysts in Table 2.

Fig. 3A and C show also the conversion curve (dotted line) obtained over a commercial, conventionally used Adkins catalyst, having the composition of 72 wt.% Cu-

Onyestyák et al.: Bioacid Hydroconversion over Co, Ni, Cu Mono- ...

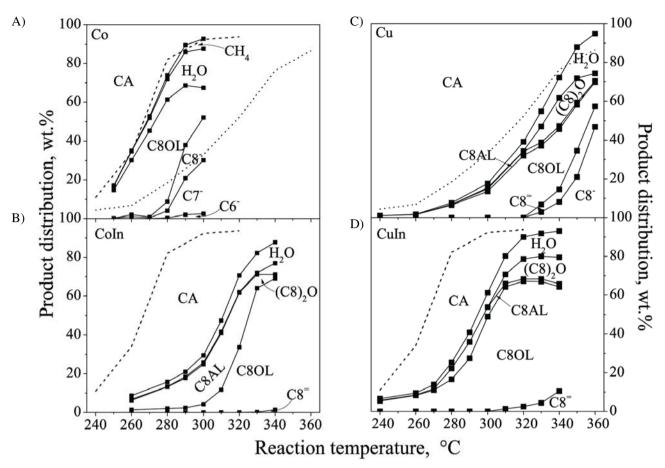


Fig. 3. Stacked area graphs of product distributions obtained from the hydroconversion of CA over catalysts (A) $9Co/Al_2O_3$, (B) $9Co/Al_2O_3(C) 9Cu/Al_2O_3(D) 9Cu/Al_2O_3(10)$ In $2O_3(D) 9Cu/Al_2O_3(10)$ In $2O_3(D) 9Cu/Al_2O_3(D) 9Cu/Al_2O_3(10)$ In $2O_3(D) 9Cu/Al_2O_3(D)$ and the WHSV of OA was 2 h⁻¹. Dashed lines are the conversion curves of $9Ni/Al_2O_3/10\%$ In $2O_3$ and dotted lines of a commercial Adkins catalyst. (*symbols* as in Fig. 2.).

Table 2. Comparison of the product distributions at approx. 50 wt. % isoconversion (48–59 wt.%)

	Со	CoIn	Ni	NiIn	Cu	CuIn	Adkins
T _{reac.} °C	270	310	300	270	330	300	320
Heptane			33.3				
Methane			3.7				
Water	7.1	7.0	12.8	7.0	6.8	7.2	6.4
CA	50.8	51.7	50.0	42.9	46.4	41.2	47.8
C8AL		28.2		1.6	2.0	2.4	1.6
C80L	41.9	11.8	0.9	44.4	28.4	44.4	44.7
(C8) ₂ O			3.9		8.1	3.9	
Octene	0.6				4.7		
Octane	0.3				2.0		

 Cr_2O_4 and 28 wt.% CuO, as a function of reaction temperature. All the catalysts were able to produce alcohol from the investigated fatty acid with sufficient selectivity depending on the conditions, but the chromium-free 9Co/ and the Ni₂In/alumina catalysts showed total hydroconversion at much lower temperatures and in narrower temperature range than the Adkins catalyst.

4. Conclusions

Indium-modified, alumina supported Ni catalyst has been earlier discovered to be highly efficient for partial reduction of carboxylic group by hydrogen. Alloying of Ni particles with indium effectively directs the hydrodeoxygenation of carboxylic acid to alcohol in consecutive steps instead of its hydrodecarbonylation. The presence of in-

Onyestyák et al.: Bioacid Hydroconversion over Co, Ni, Cu Mono- ...

dium hinders the chain shortening of bioacids and monoor bimolecular alcohol dehydration side reactions. This study reveals that a monometallic catalyst (e.g. Co/Al_2O_3) can be competitive with the most efficient bimetallic composites although under limited reaction conditions. It seems that the choice of the most suitable catalyst for hydroconversion of bioacids is expanded and a further improvement can be attained optimizing the support and refining the catalyst preparation technique.

5. Acknowledgement

The authors wish to express their appreciation to Mrs. Ágnes Farkas Wellisch for her technical assistance. Thanks is due to the Hungary-Slovakia Cross-border Cooperation Programme (Project registration number: HUSK/1101/1.2.1/0318) for supporting this research. Thanks to the European Union and the State of Hungary co-financed by the European Social Fund in the framework of TÁMOP 4.2.4. A/2-11-1-2012-0001 'National Excellence Program' for the further support.

6. References

 D. M. Alonso, S. G. Wettstein, J. Dumesic, *Chem. Soc. Rev.* 2012, 41, 8075–8098.

http://dx.doi.org/10.1039/c2cs35188a

- 2. J. C. Serrano-Ruiz, R. Luque, A. Sepúlveda-Escribano, *Chem. Soc. Rev.* 2011, 40, 5266–5281. http://dx.doi.org/10.1039/c1cs15131b
- G. Centi, P. Lanzafame, S. Perathoner, In: L., A. (Eds.), Catalysis for Alternative Energy Generation, Springer, New York, 2012, pp. 1–28.

http://dx.doi.org/10.1007/978-1-4614-0344-9_1

4. T. Turek, D. L. Trimm, N. W. Cant, *Catal. Rev. Sci. Eng.* **1994**, *36*, 645–683.

http://dx.doi.org/10.1080/01614949408013931

- R. Alcala, J. W. Shabaker, G. W. Huber, M. A. Sanchez-Castillo, J. A. Dumesic, J. Phys. Chem. 2005, B 109, 2074– 2085.
- M. Toba, S. Tanaka, S. Niwa, F. Mizukami, Zs. Koppány, L. Guczi, K. Cheah, T. Tang, *Appl. Catal. A.* **1999**, *189*, 243–250.

http://dx.doi.org/10.1016/S0926-860X(99)00281-1

7. F. B. Passos, D. A. G. Aranda, M. Schmal, J. Catal. 1998, 178, 478–488.

http://dx.doi.org/10.1006/jcat.1998.2173

 F. Haass, M. Bron, H. Fuess, P. Claus Appl. Catal. A. 2007, 318, 9–16.

http://dx.doi.org/10.1016/j.apcata.2006.10.031

- Gy. Onyestyák, Sz. Harnos, D. Kalló, Catal. Com. 2011, 16, 184–188.
- 10. Gy. Onyestyák, Sz. Harnos, D. Kalló, *Catal. Com.* **2012**, *26*, 19–24.
- J. Cressely, D. Farkhani, A. Deluzarche, A. Kiennenmann, *Material Chem. Phys.* **1984**, *11*, 413–431. http://dx.doi.org/10.1016/0254-0584(84)90065-8
- A. Kiennenmann, D. Farkhani, A. Deluzarche, J. Cressely, Material Chem. Phys. 1985, 12, 449–459. http://dx.doi.org/10.1016/0254-0584(85)90071-9
- M. A. N. Santiago, M. A. Sanchez-Castillo, R. D. Cortright, J. Dumesic, J. Catal. 2000, 193, 16–28. http://dx.doi.org/10.1006/jcat.2000.2883
- 14. Gy. Onyestyák, Sz. Harnos, Acta Chim. Slov. 2014, 61, 819–826.
- L. Schuster, F.J. Mueller, A. Anderlohr, P. Blei, G. Eigenberger, B. Höppner, G. Kaibel, W. Steiner, U.S. Patent 4,517,391 1985

Povzetek

Kaprilno kislino, ki smo jo izbrali kot modelno spojino, smo reducirali v pretočnem reaktorju v toku vodika pri 21 barih in temperaturi med 240 °C in 360 °C. Kot katalizator smo uporabili nosilec γ -Al₂O₃ z dodanimi Co, Ni, Cu ter tudi In. Glavni cilj teh raziskav je bil prepoznati uspešnost katalizatorja s Co v primerjavi s kompoziti Ni in Cu. Katalizatorje smo uporabljali pri reakcijah hidriranja karboksilnih skupin. Aktivirali smo jih v toku vodika pri 21 barih in temperaturi 450 °C. S spremembami množine kovin (Co, Ni, Cu) oziroma dodatki lahko pripravimo mono ali bimetalne katalizatorje, ki imajo nizko aktivnost za hidrodekarboksilacija in visoko selektivnost za nastanek alkohola. Ti kompoziti imajo višjo aktivnost za hidrodeoksigenacijo in selektivnost za nastanek alkohola kot konvencionalni komercialni katalizatorji, ki se uporabljajo za pripravo alkoholov. Raznolikost katalitske aktivnosti nakazuje na kompleksnost reakcij na površini.